THESE DRAWINGS ARE THE PROPERTY OF QUALTEK ELECTRONICS AND NOT TO BE REPRODUCED FOR OR COMMUNICATED TO A THIRD PARTY WITHOUT THE EXPRESS WRITTEN PERMISSION OF AN OFFICER OF QUALTEK ELECTRONICS.

REVISION						
REV.	DESCRIPTION	DATE	APPROVED			
В	Updated Approvals Changed from VDE to TUV	10-06-16	LY			

0.2 45±

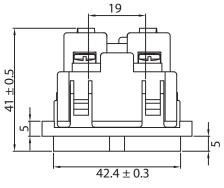
52 ± 0.5

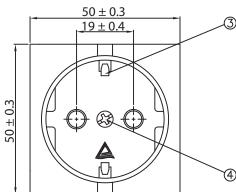
 $42.5 \pm {}^{0}_{0.2}$

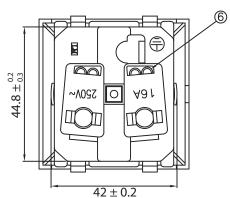
PANEL CUTOUT

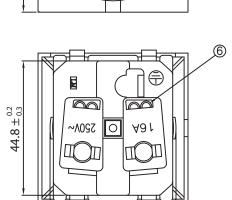
 $4 \pm {0.2}_{0}$

1









CONTROLLED

6	L/N Terminal Brass Nickel Plated		
5	Pressure-Wire Screw M3.5*0.6m/m	3	
4	Screw M3*0.6m/m	1	
3	Grounding PIN Brass with Nickel Plated t=1.0mm	1	
2	Body NYLON Black Color	1	
1	Cover PC Black Color	1	

Dim range	Tolerance +/- (mm)	Qualtek Electronics Corp. PPC DIVISION			
(mm)		Part Number:	741W-A/02	RoHS Compliant	
0-1	0.15	Description: AC RECEPTACLE			
1-6	0.20				
6-18	0.30			DELV D	
18-50	0.50		UNIT: mm	REV. B	
50-120	0.70	Drawn / Date	Checked / Date	Approved / Date	
120-250	0.90	R. Nuti 09-13-07	09-12-07	JJH / 09-12-07	
250-500	1.20	09-12-07	09-12-07	3311/ 03-12-07	

NOTES:

RATING: 16A 250V AC APPROVALS: TUV **RoHS COMPLIANT**