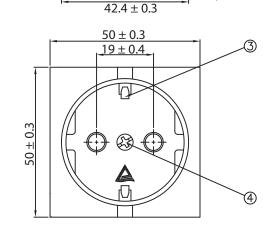
THESE DRAWINGS ARE THE PROPERTY OF QUALTEK ELECTRONICS AND NOT TO BE REPRODUCED FOR OR COMMUNICATED TO A THIRD PARTY WITHOUT THE EXPRESS WRITTEN PERMISSION OF AN OFFICER OF QUALTEK ELECTRONICS.

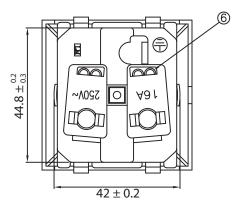
 41 ± 0.5

Ś

19		
		Ь
	l	
	v	

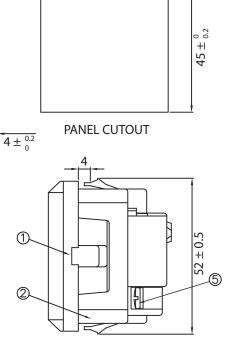
REVISION					
REV.	DESCRIPTION	DATE	APPROVED		
В	RoHS Compliancy	06-01-06	DP		
С	Updated Approvals Changed from VDE to TUV	10-06-16	LY		







RATING: 16A 250V AC APPROVALS: TUV RoHS COMPLIANT



 $42.5 \pm {}^{0}_{0.2}$

CONTROLLED

6	L/N Te	L/N Terminal Brass Nickel Plated			2	
5	Pressure-Wire Screw M3.5*0.6m/m					3
4	Screw M3*0.6m/m				1	
3	Grounding PIN Brass with Nickel Plated t=1.0mm				1	
2	Body NYLON Black Color				1	
1	Cover PC White Color			1		
Dim Tolerance range +/-		Tolerance +/-	Qualtek Electronics Corp. PPC DIVISION			
	(mm)	(mm)	Part Number: 741W-A/01		RoHS Compliant	
	0-1	0.15	Description: AC RECEPTACLE			
	1-6	0.20				
	6-18	0.30				
1	18-50	0.50		UNIT: mm	REV. C	
5	0-120	0.70	Drawn / Date Checked / Date Approved / Date			
12	20-250	0.90	B.Zhang 04-26-02 04-26-02 JJH / 04-2		JJH / 04-26-02	26-02
25	50-500	1.20	04-26-02			